

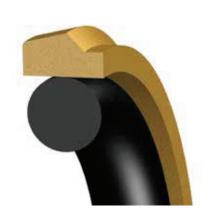


TECHNICAL DETAILS

The Hallite P16 is a single-acting, o-ring energized, low-friction piston seal especially useful where smooth movement and location accuracy is required. The P16 design is based on the very successful R16 rod-seal design which has been proven in the market to be an excellent seal. High- performance Armorlene® materials, like HLX, provide outstanding wear and extrusion-resistance properties as well as large range of temperature and high-speed capabilities.

The P16's design eliminates the potential for stick-slip and its very low running friction makes it ideal for high-speed applications. In particular, this seal is well-suited for use in piston accumulators in conjunction with other Hallite piston seals. The P16 is designed to fit a variety of inch and metric grooves, including ISO 7425-1 standard.

This seal is available in a variety of Hallite's high-performance Armorlene® materials to suit a wide range of demanding applications. A tandem arrangement using the P54 or P16 in an Armorlene® material is effective in sealing high-frequency and long-stroke applications.



FEATURES

- · Low breakout friction and elimination of stick-slip action
- Excellent dynamic and static sealability
- Long wear and high extrusion resistance
- Ability to absorb shock loads from pressure spikes

Part Number Structure

P16MR00500NHLX __

P16

...

PROFILE DESIGNATION M

UNIT OF MEASUREMENT

M = Metric E = Inch

R

APPLICATION

Refer to Installation Recommendations and use designator for desired application

00500

BORE DIAMETER Metric = mm X 10

> Inch = inches X 1000

N

ENERGIZER MATERIAL

Refer to Energizer Table for desired energizer material

HLX

PTFE MATERIAL

Refer to Material Table for desired PTFE (face) material

SPECIAL FEATURE Blank = Std profile

OPERATING CONDITIONS

	metric	inch		
Maximum Speed	Up to 15.0m/sec	Up to 50.0ft/sec		
Temperature Range*	-45 to 200°C	-49 to 392°F		
Maximum Dynamic Pressure**	600 bar	8700 psi		

^{*}Dependent upon energizer used (NBR, FKM, etc.). **For pressures above 400 bar (5800 psi), contact Hallite Engineering.

Data given are maximum values and can apply depending on specific application. Maximum ratings of temperature, pressure, or operating speeds are dependent on fluid medium, surface, gap value, and other variables such as dynamic or static service. Maximum values are not intended for use together at the same time, e.g. max temperature and max pressure. Please contact your Hallite technical representative for application support.

SURFACE FINISH RECOMMENDATIONS

	metric				DA4D*		
SURFACE ROUGHNESS	μMRA	μMRZ	μMRT	μINRA	μINRZ	μINRT	RMR*
Dynamic Sealing Face ØD ₁	0.05 - 0.2	1.3 max	2 max	2 - 8	52 max	78 max	
Static Sealing Face Ød ₁	1.6 max	7 max	10 max	63 max	276 max	394 max	60% - 90%
Static Housing Faces L ₁	3.2 max	10 max	16 max	125 max	394 max	630 max	

^{*}RMR is measured at a depth of 25% of the Rz value based upon a reference level (zero line) at 5% material/bearing area.

ENERGIZER TABLE

ENERGIZER MATERIAL (SHORE A)	ENERGIZER TYPE	ENERGIZER DESIGNATION	ENERGIZER OPERATING TEMPERATURE°C	ENERGIZER OPERATING TEMPERATURE°F
NBR - 70A	0-Ring	N	-30 to 100°C	-22 to 212°F
NBR - 70A Low temp.	0-Ring	L	-45 to 80°C	-49 to 176°F
FKM - 75A	0-Ring	F	-10 to 200°C	14 to 392°F
EPDM - 70A	0-Ring	E	-45 to 145°C	-49 to 293°F
HNBR - 70A	0-Ring	Н	-25 to 150°C	-13 to 302°F
NBR - 90A	0-Ring	Q	-30 to 100°C	-22 to 212°F
HNBR - 90A	0-Ring	U	-25 to 150°C	-13 to 302°F
No Energizer*	None	X	-	-

^{*}Seal ratings are based upon capabilities of its matched material components. Hallite cannot rate seal performance when the seal is mixed with other manufacturers' energizers/components.

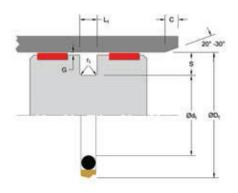


MATERIALS

MATERIAL FEATURES AND APPLICATIONS	FILLER	MATERIAL DESIGNATOR	COLOR	TEMPERATURE RANGE°C	TEMPERATURE RANGE°F	MAXIMUM DYNAMIC PRESSURE - BAR	MAXIMUM DYNAMIC PRESSURE - PSI
ARMORLENE® HLX • Standard material for hydraulic applications • High compressive strength • Excellent extrusion resistance • Extended wear resistance	Special Bronze Compound	HLX	Gold	-73 to 288°C	-100 to 550°F	500 bar	7250 psi
ARMORLENE® 713 • High compressive strength • Excellent extrusion resistance • Excellent wear properties	60% Bronze Content	713	Bronze	-73 to 288°C	-100 to 550°F	600 bar	8700 psi
ARMORLENE® HCF Excellent in lubricating and non-lubricating hydraulic fluids (includes water) w/o zinc content Not recommended for gas sealing applications Not recommended for electrical conductive fluids	Carbon Fiber Filled	HCF	Gray/ Black	-73 to 260°C	-100 to 500°F	250 bar	3600 psi
ARMORLENE® HCV Recommended for lubricating and non-lubricating fluids Excellent for high-frequency and short-stroke applications Not recommended for gas sealing applications Not recommended for electrical conductive fluids	High Carbon Fiber Filled	нсv	Gray/ Black	-73 to 260°C	-100 to 500°F	300 bar	4350 psi
ARMORLENE® 700 Excellent in all hydraulic fluids Recommended for use with soft mating surfaces Low friction and no stick-slip	Unfilled	700	White	-184 to 204°C	-300 to 400°F	200 bar	2900 psi
ARMORLENE® 706 • Excellent in lubricating and non-lubricating hydraulic fluids • Excellent extrusion resistance • Good chemical resistance • Good dielectrical properties	15% Glass	706	Off- White	-73 to 260°C	-100 to 500°F	400 bar	5800 psi
ARMORLENE® 702 • Excellent in lubricating and non-lubricating hydraulic fluids • Good low-friction properties • Excellent extrusion resistance • Good chemical resistance	Glass Molybdenum Disulfide	702	Gray	-73 to 260°C	-100 to 500°F	400 bar	5800 psi
ARMORLENE® 711 Excellent in all lubricating fluids and pneumatic applications High chemical resistance Excellent extrusion resistance Excellent wear properties	25% Carbon/ Graphite	711	Black	-73 to 288°C	-100 to 550°F	400 bar	5800 psi
ARMORLENE® HLA • Excellent in all hydraulic fluids • Excellent wear resistance • Excellent low-friction properties • Good extrusion resistance	Special Mineral Compound	HLA	Gray	-73 to 260°C	-100 to 500°F	500 bar	7250 psi
ARMORLENE® 782 Good abrasion resistance Recommended for lubricating and non-lubricating fluids Recommended for high frequency and short-stroke applications Not recommended for electrical and conductive fluids	Modified Carbon Fiber Filled	782	Black	-73 to 260°C	-100 to 500°F	300 bar	4350 psi
748 - UHMWPE • Excellent impact resistance • Good dielectrical properties • Excellent abrasion resistance • Low coefficient of friction	Standard	748	Translucent	-184 to 82°C	-300 to 180°F	350 bar	5000 psi

For other material options consult the Master Materials Index at the front of the catalog. If you do not find the material that you require, please contact your local Hallite sales office.





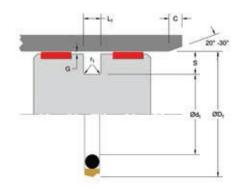
Applications with maximum radial clearance that are using nylon, phenolic, or PTFE bearings must ensure proper clearance in accordance with the bearing recommendations to avoid metal-to-metal contact. Please refer to Hallite Type 87, Type 506, and Type 533 Specification Sheets for this information.

INSTALLATION RECOMMENDATIONS

	metric										
B0 l	RE DIAMETER ØD	GROOVE DIAMETER	GROOVE WIDTH	RADIUS	CHAMFER	GROOVE SECTION		RADIAL CLEARANCE G max*		O-RING CROSS SECTION	
I	DIAMETER RANGI	Ε	Ød₁ h9	L ₁ + 0.2		С	S	Up to	Up to	Up to	0-Ring
Standard Duty Application - R	Light Duty Application - L	Heavy Duty Application - H	ou ₁ no	L ₁ + U.Z	rı	L L	8	100 bar	200 bar	400 bar	U-Killy
8.0 - 16.9	17.0 - 26.9	-	D ₁ - 4.9	2.2	0.4	2.0	2.45	0.30	0.20	0.15	1.78
17.0 - 26.9	27.0 - 59.9	-	D ₁ - 7.5	3.2	0.6	3.0	3.75	0.40	0.25	0.15	2.62
27.0 - 59.9	60.0 - 199.9	17.0 - 26.9	D ₁ - 11.0	4.2	1.0	4.0	5.50	0.50	0.30	0.20	3.53
60.0 - 199.9	200.0 - 255.9	27.0 - 59.9	D ₁ - 15.5	6.3	1.3	6.0	7.75	0.70	0.40	0.25	5.33
200.0 - 255.9	256.0 - 669.9	60.0 - 199.9	D ₁ - 21.0	8.1	1.8	8.0	10.50	0.80	0.60	0.35	6.99
256.0 - 669.9	670.0 - 999.9	200.0 - 255.9	D ₁ - 24.5	8.1	1.8	8.0	12.25	0.90 0.70 0.40			6.99
670.0 - 999.9	≥1000.0	256.0 - 669.9	D ₁ - 28.0	9.5	2.5	9.0	14.00	1.00	0.80	0.60	8.40
≥1000.0	-	670.0 - 999.9	D ₁ - 38.0	13.8	3.0	10.0	19.00	1.20	0.90	0.60	12.00

At pressure >400 bar use diameter tolerance H8/f7.

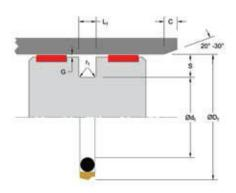
 $[*]Radial\ Clearance\ G\ max. = maximum\ permissible\ gap\ all\ on\ one\ side\ using\ max.\ tube\ diameter\ and\ min.\ clearance\ diameter.$



PISTON SEAL Single-Acting


		me	tric				
ØĎ،	۵dı	ت	IT NUMBER		ØD,	βdı	ŗ
Tol. f8/h9	Tol. H9	Tol. +0.2	PAR		Tol. f8/h9	Tol. H9	Tol. +0.2
8.0	3.1	2.2	P16MR00080****	Also Fits	-	-	-
9.0	4.1	2.2	P16MR00090****	Also Fits	-	-	-
10.0	5.1	2.2	P16MR00100****	Also Fits	-	-	-
12.0	7.1	2.2	P16MR00120****	Also Fits	-	-	-
14.0	9.1	2.2	P16MR00140****	Also Fits	-	-	-
15.0	10.1	2.2	P16MR00150****	Also Fits	-	-	-
16.0	11.1	2.2	P16MR00160****	Also Fits	-	-	-
18.0	10.5	3.2	P16MR00180****	Also Fits	18.0	10.7	3.2
18.0	13.1	2.2	P16ML00180****	Also Fits	-	-	-
20.0	12.5	3.2	P16MR00200****	Also Fits	20.0	12.7	3.2
20.0	15.1	2.2	P16ML00200****	Also Fits	-	-	-
20.0	9.0	4.2	P16MH00200****	Also Fits	20.0	9.3	4.2
22.0	14.5	3.2	P16MR00220****	Also Fits	22.0	14.7	3.2
22.0	11.0	4.2	P16MH00220****	Also Fits	22.0	11.3	4.2
25.0	17.5	3.2	P16MR00250****	Also Fits	25.0	17.7	3.2
25.0	20.1	2.2	P16ML00250****	Also Fits	-	-	-
25.0	14.0	4.2	P16MH00250****	Also Fits	25.0	14.3	4.2
28.0	17.0	4.2	P16MR00280****	Also Fits	28.0	17.3	4.2
28.0	20.5	3.2	P16ML00280****	Also Fits	28.0	20.7	3.2
28.0	12.5	6.3	P16MH00280****	Also Fits	28.0	12.9	6.3
30.0	19.0	4.2	P16MR00300****	Also Fits	30.0	19.3	4.2
30.0	22.5	3.2	P16ML00300****	Also Fits	30.0	22.7	3.2
30.0	14.5	6.3	P16MH00300****	Also Fits	30.0	14.9	6.3
32.0	21.0	4.2	P16MR00320****	Also Fits	32.0	21.3	4.2
32.0	24.5	3.2	P16ML00320****	Also Fits	32.0	24.7	3.2
35.0	24.0	4.2	P16MR00350****	Also Fits	35.0	24.3	4.2
35.0	27.5	3.2	P16ML00350****	Also Fits	35.0	27.7	3.2
36.0	25.0	4.2	P16MR00360****	Also Fits	36.0	25.3	4.2

		me	tric				
۵D،	Ød,	-1	3T NUMBER		ØD₁	Ød,	-
Tol. f8/h9	Tol. H9	Tol. +0.2	PAF		Tol. f8/h9	Tol. H9	Tol. +0.2
36.0	28.5	3.2	P16ML00360****	Also Fits	36.0	28.7	3.2
40.0	29.0	4.2	P16MR00400****	Also Fits	40.0	29.3	4.2
40.0	32.5	3.2	P16ML00400****	Also Fits	40.0	32.7	3.2
40.0	24.5	6.3	P16MH00400****	Also Fits	40.0	24.9	6.3
42.0	31.0	4.2	P16MR00420****	Also Fits	42.0	31.3	4.2
42.0	34.5	3.2	P16ML00420****	Also Fits	42.0	34.7	3.2
43.0	27.5	6.3	P16MH00430****	Also Fits	43.0	27.9	6.3
45.0	34.0	4.2	P16MR00450****	Also Fits	45.0	34.3	4.2
45.0	37.5	3.2	P16ML00450****	Also Fits	45.0	37.7	3.2
45.0	29.5	6.3	P16MH00450****	Also Fits	45.0	29.9	6.3
48.0	40.5	3.2	P16ML00480****	Also Fits	48.0	40.7	3.2
50.0	39.0	4.2	P16MR00500****	Also Fits	50.0	39.3	4.2
50.0	42.5	3.2	P16ML00500****	Also Fits	50.0	42.7	3.2
50.0	34.5	6.3	P16MH00500****	Also Fits	50.0	34.9	6.3
52.0	44.5	3.2	P16ML00520****	Also Fits	52.0	44.7	3.2
55.0	44.0	4.2	P16MR00550****	Also Fits	55.0	44.3	4.2
55.0	47.5	3.2	P16ML00550****	Also Fits	55.0	47.7	3.2
55.0	39.5	6.3	P16MH00550****	Also Fits	55.0	39.9	6.3
56.0	45.0	4.2	P16MR00560****	Also Fits	56.0	45.3	4.2
56.0	40.5	6.3	P16MH00560****	Also Fits	56.0	40.9	6.3
60.0	44.5	6.3	P16MR00600****	Also Fits	60.0	44.9	6.3
60.0	49.0	4.2	P16ML00600****	Also Fits	60.0	49.3	4.2
63.0	47.5	6.3	P16MR00630****	Also Fits	63.0	47.9	6.3
63.0	52.0	4.2	P16ML00630****	Also Fits	63.0	52.3	4.2
65.0	49.5	6.3	P16MR00650****	Also Fits	65.0	49.9	6.3
65.0	54.0	4.2	P16ML00650****	Also Fits	65.0	54.3	4.2
70.0	54.5	6.3	P16MR00700****	Also Fits	70.0	54.9	6.3
70.0	59.0	4.2	P16ML00700****	Also Fits	70.0	59.3	4.2



		me	tric				
Ø۵،	Ød,	7	IT NUMBER		ØD,	Ød,	-3
Tol. f8/h9	Tol. H9	Tol. +0.2	PAR		Tol. f8/h9	Tol. H9	Tol. +0.2
75.0	59.5	6.3	P16MR00750****	Also Fits	75.0	59.9	6.3
75.0	64.0	4.2	P16ML00750****	Also Fits	75.0	63.3	4.2
78.0	62.5	6.3	P16MR00780****	Also Fits	78.0	62.9	6.3
78.0	67.0	4.2	P16ML00780****	Also Fits	78.0	66.3	4.2
80.0	64.5	6.3	P16MR00800****	Also Fits	80.0	64.9	6.3
80.0	69.0	4.2	P16ML00800****	Also Fits	80.0	69.3	4.2
80.0	59.0	8.1	P16MH00800****	Also Fits	80.0	59.5	8.1
85.0	69.5	6.3	P16MR00850****	Also Fits	85.0	69.9	6.3
85.0	74.0	4.2	P16ML00850****	Also Fits	85.0	74.3	4.2
85.0	64.0	8.1	P16MH00850****	Also Fits	85.0	64.5	8.1
90.0	74.5	6.3	P16MR00900****	Also Fits	90.0	74.9	6.3
90.0	79.0	4.2	P16ML00900****	Also Fits	90.0	79.3	4.2
90.0	69.0	8.1	P16MH00900****	Also Fits	90.0	69.5	8.1
95.0	79.5	6.3	P16MR00950****	Also Fits	95.0	79.9	6.3
95.0	84.0	4.2	P16ML00950****	Also Fits	95.0	84.3	4.2
95.0	74.0	8.1	P16MH00950****	Also Fits	95.0	74.5	8.1
97.0	81.5	6.3	P16MR00970****	Also Fits	97.0	81.9	6.3
97.0	76.0	8.1	P16MH00970****	Also Fits	97.0	76.5	8.1
100.0	84.5	6.3	P16MR01000****	Also Fits	100.0	84.9	6.3
100.0	89.0	4.2	P16ML01000****	Also Fits	100.0	89.3	4.2
100.0	79.0	8.1	P16MH01000****	Also Fits	100.0	79.5	8.1
105.0	89.5	6.3	P16MR01050****	Also Fits	105.0	89.9	6.3
105.0	94.0	4.2	P16ML01050****	Also Fits	105.0	94.3	4.2
105.0	84.0	8.1	P16MH01050****	Also Fits	105.0	84.5	8.1
110.0	94.5	6.3	P16MR01100****	Also Fits	110.0	94.9	6.3
110.0	99.0	4.2	P16ML01100****	Also Fits	110.0	99.3	4.2
110.0	89.0	8.1	P16MH01100****	Also Fits	110.0	89.5	8.1
115.0	99.5	6.3	P16MR01150****	Also Fits	115.0	99.9	6.3

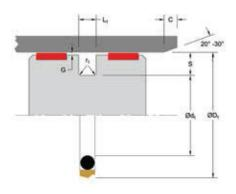
		me	tric				
ØD,	Ød1	-	PART NUMBER		ØD,	Ød1	ī
Tol. f8/h9	Tol. H9	Tol. +0.2	PAI		Tol. f8/h9	Tol. H9	Tol. +0.2
115.0	104.0	4.2	P16ML01150****	Also Fits	115.0	99.3	4.2
115.0	94.0	8.1	P16MH01150****	Also Fits	115.0	94.5	8.1
120.0	104.5	6.3	P16MR01200****	Also Fits	120.0	104.9	6.3
120.0	109.0	4.2	P16ML01200****	Also Fits	120.0	104.3	4.2
120.0	99.0	8.1	P16MH01200****	Also Fits	120.0	99.5	8.1
125.0	109.5	6.3	P16MR01250****	Also Fits	125.0	109.9	6.3
125.0	114.0	4.2	P16ML01250****	Also Fits	125.0	109.3	4.2
125.0	104.0	8.1	P16MH01250****	Also Fits	125.0	104.5	8.1
130.0	114.5	6.3	P16MR01300****	Also Fits	130.0	114.9	6.3
130.0	119.0	4.2	P16ML01300****	Also Fits	130.0	114.3	4.2
130.0	109.0	8.1	P16MH01300****	Also Fits	130.0	109.5	8.1
135.0	119.5	6.3	P16MR01350****	Also Fits	135.0	119.9	6.3
135.0	124.0	4.2	P16ML01350****	Also Fits	135.0	124.3	4.2
135.0	114.0	8.1	P16MH01350****	Also Fits	135.0	114.5	8.1
140.0	124.5	6.3	P16MR01400****	Also Fits	140.0	124.9	6.3
140.0	129.0	4.2	P16ML01400****	Also Fits	140.0	129.3	4.2
140.0	119.0	8.1	P16MH01400****	Also Fits	140.0	119.5	8.1
145.0	129.5	6.3	P16MR01450****	Also Fits	145.0	129.9	6.3
145.0	134.0	4.2	P16ML01450****	Also Fits	145.0	134.3	4.2
145.0	124.0	8.1	P16MH01450****	Also Fits	145.0	124.5	8.1
150.0	134.5	6.3	P16MR01500****	Also Fits	150.0	134.9	6.3
150.0	139.0	4.2	P16ML01500****	Also Fits	150.0	139.3	4.2
150.0	129.0	8.1	P16MH01500****	Also Fits	150.0	129.5	8.1
155.0	139.5	6.3	P16MR01550****	Also Fits	155.0	139.9	6.3
155.0	144.0	4.2	P16ML01550****	Also Fits	155.0	144.3	4.2
155.0	134.0	8.1	P16MH01550****	Also Fits	155.0	134.5	8.1
160.0	144.5	6.3	P16MR01600****	Also Fits	160.0	144.9	6.3
160.0	149.0	4.2	P16ML01600****	Also Fits	160.0	149.3	4.2



PISTON SEAL Single-Acting

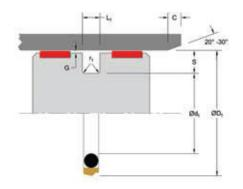
		me	tric				
βD1	Ød,	ت	PART NUMBER		ØD₁	۵dı	ī
Tol. f8/h9	Tol. H9	Tol. +0.2	PAR		Tol. f8/h9	Tol. H9	Tol. +0.2
160.0	139.0	8.1	P16MH01600****	Also Fits	160.0	139.5	8.1
165.0	154.0	4.2	P16ML01650****	Also Fits	165.0	154.3	4.2
170.0	154.5	6.3	P16MR01700****	Also Fits	170.0	154.9	6.3
170.0	159.0	4.2	P16ML01700****	Also Fits	170.0	159.3	4.2
170.0	149.0	8.1	P16MH01700****	Also Fits	170.0	149.5	8.1
175.0	164.0	4.2	P16ML01750****	Also Fits	175.0	164.3	4.2
180.0	164.5	6.3	P16MR01800****	Also Fits	180.0	164.9	6.3
180.0	169.0	4.2	P16ML01800****	Also Fits	180.0	169.3	4.2
180.0	159.0	8.1	P16MH01800****	Also Fits	180.0	159.5	8.1
190.0	174.5	6.3	P16MR01900****	Also Fits	190.0	174.9	6.3
190.0	179.0	4.2	P16ML01900****	Also Fits	190.0	179.3	4.2
190.0	169.0	8.1	P16MH01900****	Also Fits	190.0	169.5	8.1
200.0	179.0	8.1	P16MR02000****	Also Fits	200.0	179.5	8.1
200.0	184.5	6.3	P16ML02000****	Also Fits	200.0	184.9	6.3
205.0	189.5	6.3	P16ML02050****	Also Fits	205.0	189.9	6.3
210.0	189.0	8.1	P16MR02100****	Also Fits	210.0	189.5	8.1
210.0	194.5	6.3	P16ML02100****	Also Fits	210.0	194.9	6.3
210.0	185.5	8.1	P16MH02100****	Also Fits	210.0	186.0	8.1
220.0	199.0	8.1	P16MR02200****	Also Fits	220.0	199.5	8.1
220.0	204.5	6.3	P16ML02200****	Also Fits	220.0	204.9	6.3
220.0	195.5	8.1	P16MH02200****	Also Fits	220.0	196.0	8.1
225.0	204.0	8.1	P16MR02250****	Also Fits	225.0	204.5	8.1
225.0	200.5	8.1	P16MH02250****	Also Fits	225.0	201.0	8.1
230.0	214.5	6.3	P16ML02300****	Also Fits	230.0	214.9	6.3
240.0	219.0	8.1	P16MR02400****	Also Fits	240.0	219.5	8.1
240.0	224.5	6.3	P16ML02400****	Also Fits	240.0	224.9	6.3
240.0	215.5	8.1	P16MH02400****	Also Fits	240.0	216.0	8.1
250.0	229.0	8.1	P16MR02500****	Also Fits	250.0	229.5	8.1

		me	tric				
ØD₁	Ød1	-	3T NUMBER		ØD₁	Ød ₁	ت
Tol. f8/h9	Tol. H9	Tol. +0.2	PAI		Tol. f8/h9	Tol. H9	Tol. +0.2
250.0	234.5	6.3	P16ML02500****	Also Fits	250.0	234.9	6.3
250.0	225.5	8.1	P16MH02500****	Also Fits	250.0	226.0	8.1
260.0	235.5	8.1	P16MR02600****	Also Fits	260.0	236.0	8.1
260.0	239.0	8.1	P16ML02600****	Also Fits	260.0	239.5	8.1
260.0	232.0	9.5	P16MH02600****	Also Fits	-	-	-
270.0	245.5	8.1	P16MR02700****	Also Fits	270.0	246.0	8.1
270.0	249.0	8.1	P16ML02700****	Also Fits	270.0	249.5	8.1
270.0	242.0	9.5	P16MH02700****	Also Fits	-		
280.0	255.5	8.1	P16MR02800****	Also Fits	280.0	256.0	8.1
280.0	259.0	8.1	P16ML02800****	Also Fits	280.0	259.5	8.1
280.0	252.0	9.5	P16MH02800****	Also Fits	-	-	-
290.0	265.5	8.1	P16MR02900****	Also Fits	290.0	266.0	8.1
290.0	269.0	8.1	P16ML02900****	Also Fits	290.0	269.5	8.1
300.0	275.5	8.1	P16MR03000****	Also Fits	300.0	276.0	8.1
300.0	279.0	8.1	P16ML03000****	Also Fits	300.0	279.5	8.1
300.0	272.0	9.5	P16MH03000****	Also Fits	-		-
310.0	282.0	9.5	P16MH03100****	Also Fits	-		
320.0	295.5	8.1	P16MR03200****	Also Fits	320.0	296.0	8.1
320.0	299.0	8.1	P16ML03200****	Also Fits	320.0	299.5	8.1
320.0	292.0	9.5	P16MH03200****	Also Fits	-		-
330.0	305.5	8.1	P16MR03300****	Also Fits	330.0	306.0	8.1
330.0	309.0	8.1	P16ML03300****	Also Fits	330.0	309.5	8.1
330.0	302.0	9.5	P16MH03300****	Also Fits	-	-	-
340.0	315.5	8.1	P16MR03400****	Also Fits	340.0	316.0	8.1
340.0	319.0	8.1	P16ML03400****	Also Fits	340.0	319.5	8.1
340.0	312.0	9.5	P16MH03400****	Also Fits	-	-	-
345.0	320.5	8.1	P16MR03450****	Also Fits	345.0	321.0	8.1
350.0	325.5	8.1	P16MR03500****	Also Fits	350.0	326.0	8.1



		me	tric				
ØD,	Ødı	-5	ART NUMBER		ØD,	Ødı	ت
Tol. f8/h9	Tol. H9	Tol. +0.2	PAF		Tol. f8/h9	Tol. H9	Tol. +0.2
350.0	329.0	8.1	P16ML03500****	Also Fits	350.0	329.5	8.1
350.0	322.0	9.5	P16MH03500****	Also Fits	-	-	-
360.0	335.5	8.1	P16MR03600****	Also Fits	360.0	336.0	8.1
360.0	339.0	8.1	P16ML03600****	Also Fits	360.0	339.5	8.1
360.0	332.0	9.5	P16MH03600****	Also Fits	-	-	-
370.0	345.5	8.1	P16MR03700****	Also Fits	370.0	346.0	8.1
370.0	349.0	8.1	P16ML03700****	Also Fits	370.0	349.5	8.1
370.0	342.0	9.5	P16MH03700****	Also Fits	-	-	-
380.0	355.5	8.1	P16MR03800****	Also Fits	380.0	356.0	8.1
380.0	359.0	8.1	P16ML03800****	Also Fits	380.0	359.5	8.1
380.0	352.0	9.5	P16MH03800****	Also Fits	-	-	-
390.0	369.0	8.1	P16ML03900****	Also Fits	390.0	369.5	8.1
390.0	362.0	9.5	P16MH03900****	Also Fits	-	-	-
400.0	375.5	8.1	P16MR04000****	Also Fits	400.0	376.0	8.1
400.0	379.0	8.1	P16ML04000****	Also Fits	400.0	379.5	8.1
400.0	372.0	9.5	P16MH04000****	Also Fits	-	-	-
410.0	389.0	8.1	P16ML04100****	Also Fits	410.0	389.5	8.1
410.0	382.0	9.5	P16MH04100****	Also Fits	-	-	-
420.0	395.5	8.1	P16MR04200****	Also Fits	420.0	396.0	8.1
420.0	399.0	8.1	P16ML04200****	Also Fits	420.0	399.5	8.1
420.0	392.0	9.5	P16MH04200****	Also Fits	-	-	-
430.0	405.5	8.1	P16MR04300****	Also Fits	430.0	406.0	8.1
440.0	415.5	8.1	P16MR04400****	Also Fits	440.0	416.0	8.1
450.0	425.5	8.1	P16MR04500****	Also Fits	450.0	426.0	8.1
450.0	429.0	8.1	P16ML04500****	Also Fits	450.0	429.5	8.1
450.0	422.0	9.5	P16MH04500****	Also Fits	-	-	-
460.0	439.0	8.1	P16ML04600****	Also Fits	460.0	439.5	8.1
460.0	432.0	9.5	P16MH04600****	Also Fits	-	-	-

metric							
ØD,	Ød،	ت	ART NUMBER		ØD,	۵dı	ī
Tol. f8/h9	Tol. H9	Tol. +0.2	PAF		Tol. f8/h9	Tol. H9	Tol. +0.2
480.0	455.5	8.1	P16MR04800****	Also Fits	480.0	456.0	8.1
480.0	459.0	8.1	P16ML04800****	Also Fits	480.0	459.5	8.1
480.0	452.0	9.5	P16MH04800****	Also Fits	-	-	-
500.0	475.5	8.1	P16MR05000****	Also Fits	500.0	476.0	8.1
500.0	479.0	8.1	P16ML05000****	Also Fits	500.0	479.5	8.1
500.0	472.0	9.5	P16MH05000****	Also Fits	-	-	-
520.0	495.5	8.1	P16MR05200****	Also Fits	520.0	496.0	8.1
520.0	499.0	8.1	P16ML05200****	Also Fits	520.0	499.5	8.1
520.0	492.0	9.5	P16MH05200****	Also Fits	-	-	-
540.0	515.5	8.1	P16MR05400****	Also Fits	540.0	516.0	8.1
550.0	529.0	8.1	P16ML05500****	Also Fits	550.0	529.5	8.1
550.0	522.0	9.5	P16MH05500****	Also Fits			-
560.0	539.0	8.1	P16ML05600****	Also Fits	560.0	539.5	8.1
560.0	532.0	9.5	P16MH05600****	Also Fits			-
590.0	569.0	8.1	P16ML05900****	Also Fits	590.0	569.5	8.1
590.0	562.0	9.5	P16MH05900****	Also Fits	-	-	-
600.0	575.5	8.1	P16MR06000****	Also Fits	600.0	576.0	8.1
600.0	579.0	8.1	P16ML06000****	Also Fits	600.0	579.5	8.1
600.0	572.0	9.5	P16MH06000****	Also Fits	-	-	-
625.0	604.0	8.1	P16ML06250****	Also Fits	625.0	604.5	8.1
625.0	597.0	9.5	P16MH06250****	Also Fits	-	-	-
650.0	625.5	8.1	P16MR06500****	Also Fits	650.0	626.0	8.1
650.0	629.0	8.1	P16ML06500****	Also Fits	650.0	629.5	8.1
650.0	622.0	9.5	P16MH06500****	Also Fits	-		
700.0	672.0	9.5	P16MR07000****	Also Fits	-	-	-
700.0	675.5	8.1	P16ML07000****	Also Fits	700.0	676.0	8.1
700.0	662.0	13.8	P16MH07000****	Also Fits	-	-	-
750.0	722.0	9.5	P16MR07500****	Also Fits	-	-	-





metric							
ØD،	Ød1	-1	PART NUMBER		۵D،	Ødı	ŗ
Tol. f8/h9	Tol. H9	Tol. +0.2			Tol. f8/h9	Tol. H9	Tol. +0.2
800.0	772.0	9.5	P16MR08000****	Also Fits	-	-	-
800.0	775.5	8.1	P16ML08000****	Also Fits	800.0	776.0	8.1
800.0	762.0	13.8	P16MH08000****	Also Fits	-	-	
850.0	822.0	9.5	P16MR08500****	Also Fits	-	-	-
850.0	812.0	13.8	P16MH08500****	Also Fits	-	-	
860.0	835.5	8.1	P16ML08600****	Also Fits	860.0	836.0	8.1
900.0	872.0	9.5	P16MR09000****	Also Fits	-	-	-
900.0	875.5	8.1	P16ML09000****	Also Fits	900.0	876.0	8.1
900.0	862.0	13.8	P16MH09000****	Also Fits	-	-	
920.0	895.5	8.1	P16ML09200****	Also Fits	920.0	896.0	8.1
920.0	882.0	13.8	P16MH09200****	Also Fits	-	-	
950.0	922.0	9.5	P16MR09500****	Also Fits	-	-	-
1000.0	962.0	13.8	P16MR10000****	Also Fits	-	-	-

metric							
ØD₁	Ødı	ت	PART NUMBER		ØD,	Ød,	-5
Tol. f8/h9	Tol. H9	Tol. +0.2			Tol. f8/h9	Tol. H9	Tol. +0.2
1000.0	972.0	9.5	P16ML10000****	Also Fits	-	-	-
1050.0	1012.0	13.8	P16MR10500****	Also Fits	-	-	-
1050.0	1022.0	9.5	P16ML10500****	Also Fits	-	-	-
1100.0	1062.0	13.8	P16MR11000****	Also Fits	-	-	-
1100.0	1072.0	9.5	P16ML11000****	Also Fits	-	-	-
1150.0	1112.0	13.8	P16MR11500****	Also Fits	-	-	-
1150.0	1122.0	9.5	P16ML11500****	Also Fits	-	-	-
1200.0	1162.0	13.8	P16MR12000****	Also Fits	-	-	-
1200.0	1172.0	9.5	P16ML12000****	Also Fits	-	-	-
1250.0	1212.0	13.8	P16MR12500****	Also Fits	-	-	-
1300.0	1262.0	13.8	P16MR13000****	Also Fits	-	-	-
1350.0	1312.0	13.8	P16MR13500****	Also Fits	-	-	-

^{*}Please contact Hallite for custom sizes, material selection, or seal design.